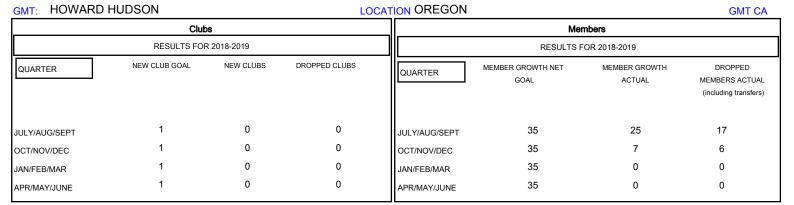
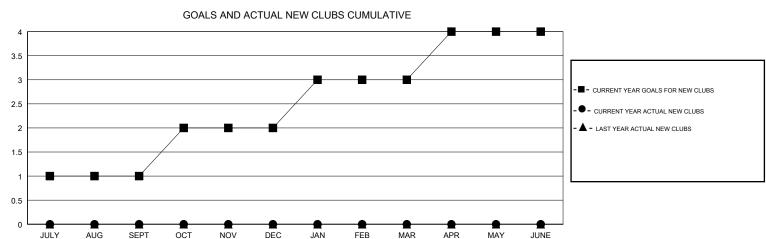


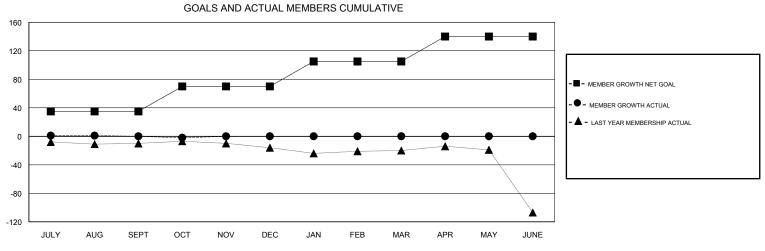
MONTHLY MEMBERSHIP PROGRESS REPORT

District 36 O

Results as of: 10/31/2018







DROPPED CLUBS: 0		13 CLUBS OF 37 ADDED 1 OR MORE NEW MEMBERS	GENDER DISTRIBUTION MALE 580 (60.10%) FEMALE 385 (39.90%)	
DROPPED MEMBERS			Women Percentage Fiscal Year Goal: 42%	
DECEASED	5	CLICK HERE FOR CUMULATIVE MEMBERSHIP DATA	TOTAL FAMILY UNIT MEMBERS	237
CLUB CANCELLED	0		FAMILY MEMBERS PAYING HALF	400
OTHER	18			122
TOTAL	23			